

1. Logo Lockup

Latin

The primary wordmark is made up of the haifin logo with endorsement

Usage

The logo should always be used on advertising and external communication.

Design note

This is the primary logo colour option.

Orientation

Where possible, the logo must always appear horizontally.





2. Colour Primary palette

Our primary colour palette consists of e& Red, Grey and e& White.

Grey is the most prominent colour in the brand and should be used in most instances.

The breakdown of colours shown represents the make-up of our four key brand colours. Make sure to use the correct value depending on its output. CMYK for print, RGB for screen, Pantone for lithographic printing and HEX for web.

To safeguard against deviations from our brand colours during reproduction, always use a Pantone formula guide. Note: Pantone is often abbreviated to PMS; Pantone Matching System (e.g. PMS 190 c).

The following pages are RGB reproductions of our Pantones and should be used as a guide only.

e& Red

Print
Pantone 2347C
C0 M94 Y100 K0

Digital R224 G7 B0 HEX: #E00800

Grey

Print C61 M52 Y52 K22

Digital R99 G99 B99 HEX: #636363

e& White

Print
Pantone N/A
CO MO YO KO

Digital R255 G255 B255 HEX: #FFFFF



3. Colour Secondary palette

Our secondary colour palette consists of e& Maroon and e& Beige.

The breakdown of colours shown represents the make-up of our four key brand colours. Make sure to use the correct value depending on its output. CMYK for print, RGB for screen, Pantone for lithographic printing and HEX for web.

To safeguard against deviations from our brand colours during reproduction, always use a Pantone formula guide. Note: Pantone is often abbreviated to PMS; Pantone Matching System (e.g. PMS 190 c).

The following pages are RGB reproductions of our Pantones and should be used as a guide only.

e& Maroon

Print
Pantone 7421C
C7 M100 Y35 K64

Digital R75 G15 B30 HEX: #4B0F1E



e& Beige

Print
Pantone 7527C
C12 M10 Y14 K0

Digital R230 G230 B220 HEX: #E6E6DC

4. ColourLogo colour palette

Our primary colour palette for logo usage consists of Grey, e& Red for the main logo wordmark and endorsement section.

The breakdown of colours shown represents the make-up of the three logo colours. Make sure to use the correct value depending on its output. CMYK for print, RGB for screen, Pantone for lithographic printing and HEX for web.

To safeguard against deviations from our brand colours during reproduction, always use a Pantone formula guide. Note: Pantone is often abbreviated to PMS; Pantone Matching System (e.g. PMS 190 c).

The following pages are RGB reproductions of our Pantones and should be used as a guide only.

Grey

Print C61 M52 Y52 K22

Digital R99 G99 B99 HEX: #636363

e& Red

Print
Pantone 2347C
C0 M94 Y100 K0

Digital R224 G7 B0 HEX: #E00800

e& White

Print
Pantone N/A
CO MO YO KO

Digital R255 G255 B255 HEX: #FFFFF



Usage

The examples shown illustrate acceptable uses of the haifin logotypes.





Colourway 3 On Red background

Colourway 4
On White background







6. Logo Endorsement for a company

The 'an e& enterprise company' endorsement logo should only be used when endorsing another company. It should sit below the logo, with the distance between the logo being the same as the x-height of the 'ampersand' in the logomark.








7. Logo Clear space

The logo should have clear space equal to the size of the "e&" in the endoresement.

The 'an e& enterprise company' endorsement logo should only be used when endorsing another company. It should sit below the logo, with the distance between the logo being the same as the x-height of the 'ampersand' in the logomark.









8. Logo Partnership lockup


This slide displays the relationship between the endorsement logo and partner logos. By applying a clear space rule, a consistent and balanced relationship can be formed.

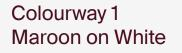
When co-branding, display our logo in our primary colour, whenever possible. We want our partners' and our own logo to look their best. The spacing between the ampersand and the two logos should be the width of the lowercase 'e' in the enterprise logo lockup.

Partnership logos should align neatly with the endorsement logo.

Usage

When we work with a partner and need to co-brand their communication.













Colourway 2 White on Maroon









Misuse

These are examples of what not to do with the logo lockups. These also apply to the e&enterprise lockup.



Maroon logo on maroon



Maroon logo on dark photography



White logo on light background



White logo on detailed photography



Maroon logo on red



Maroon logo on dark, solid background



White logo on red



White logo on bright, solid colour background that isn't a brand colour



Distort logo



Use different colours



Alter the scale of any part of the logo

an e& enterprise company



Outline logo lockup



Rearrange logo lockup



Add dropshadows or effects



Try to recreate logo with type



110011011901090

Rotate logo

